

MARCO® 400 CFM AIR DRYER



PART NUMBERS AND SCHEMATICS GUIDE

Company Profile

Allredi was formed in the early 2020, when two of the largest distributors in the blasting, coating, safety, and environmental industry, APE Companies and Marco Group International, joined forces. While the qualities both companies are known for have not changed, a lot about our business is new. New abilities. New agilities. New ways to help you win. This calls for a new name, Allredi.

This name exemplifies what we have become. It is completely oriented to the needs of our customers. To your needs. It says that when you call us for anything – products, service, expert advice, anything – you can consider it done. Or even better, Allredi done.

We are your right-now supplier. From skills to SKUs, we deliver the goods fast. So you can be more agile every minute, every day. This is who we are. This is what our new name means. Go ahead and expect excellence, because we're bringing it.

Our Mission and Vision

To be the industry's preferred partner in surface preparation solutions through unrivaled technical expertise, customer experience, product availability, and tailored service offerings.

The Allredi Difference

- Industry Experience With Allredi on your team, you have access to expertise which can only come from decades of industry leadership. We have organized our engineering department, production specialists, customer operations, and safety support into a "Center of Competence." As an Allredi customer, you have access to hundreds of years of cumulative experience related to your operations.
- **Manufacturing Excellence** Allredi is a U.S. based manufacturer of equipment for the Surface Preparation and Protective Coatings industries. Allredi's engineers benchmark the industry to ensure that we design and manufacture superior products that set the "Gold Standard" for performance, safety, and quality.
- Legendary Customer Service Allredi's legendary customer service team is staffed by friendly, highly-trained individuals who are focused on providing the highest level of product support, order accuracy, and customer satisfaction.
- **Product Availability** We stock over 10,000 SKU's and have over 45 shipping locations to serve North American and International markets for all major brands of blasting, coating, environmental, and safety equipment. Allredi is your right-now supplier, so you can keep your projects moving. From our foundation of strong relationships, we have built a nationwide network that puts vast inventory and ready service close to our customers. We provide advanced expertise, and we deliver the goods fast so you can easily access the products and services you need to me more agile every minute, every day.
- **Technology Leadership** Our website provides: Operator's Manuals, Part Numbers and Schematics Guides, SDS information, and key product features and specifications, providing access to information 24/7.

TABLE OF CONTENTS

Company Profile 2
Table of Contents 3
Part Numbers 4
Specifications 5
Part Numbers & Schematics
Marco [®] 400 CFM Air Dryer 6-7
Aftercooler Assembly—Pneumatic 8
Aftercooler Assembly—Electric
Transfer Hose Assembly
Inlet Filter Assembly
Air Regulator/Lubricator 12
Inspection Door Assembly 13
Outlet Filter 14
Desiccant Tablets and Spherical Tower Packing 15
Optional Accessories 15-17
Desiccant Tablets
Spherical Tower Packing 15
Airflow Shutoff Kits – Lug Fittings16
Airflow Shutoff Kits – Hammerlock Fittings 16
Inlet/Outlet Bushing 17
Pipe Plugs 17
Lubrication
Maintenance Notes

PART NUMBERS

	Marco [®] 400 CFM AIR DRYER								
	Inlet		Outlet						
Part Numbers	Inlet Quantity	Inlet Size	Fittings	Outlet Quantity	Outlet Size	Fittings	Power Source	Filter, Regulator, and Lubricator	Electric Starter Box
10109755	1	3"	Not Included	5	(2) 3", (1) 1-1/4", (2) 1"	Not Included	Pneumatic	Included	Not Included

* Inlet fittings include 3" (M) x 2" (F) Reducing Bushing. Outlet fittings include 3" (M) x 2" (F) Reducing Bushing.

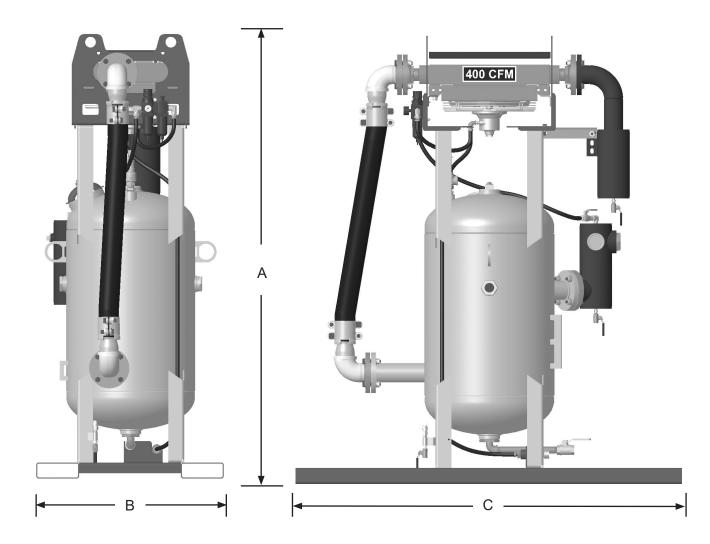
Dessicant tablets not included with Marco® 400 CFM Air Dryers

SPECIFICATIONS

Lubrication: SAE 10 oil or Air Tool Anti-freeze Lubricant

Empty Weight: 900 Pounds

Overall Dimensions: A: 83" B: 35" C: 72"



Pneumatic model shown.

Marco® 400 CFM Air Dryer—Pneumatic

Item #	Part #	Description	Item #	Part #	Description
Fig. 1			24	10PAF050	1/2" Push on Air Hose Fitting
	10109755	Marco [®] 400 CFM Air Dryer			(Six Required)
1	10101176	- Pneumatic 400-1600 CFM Heat	25	1017019	1/4" x 1/4" Hex Nipple <i>(Two Required)</i>
		Exchanger Mounting Bracket (<i>Two Required</i>)	26	—	Outlet Filter Assembly <i>(See</i> <i>Fig. 8)</i>
2	10101943	1/2-13 x 1-3/4" Hex Bolt Galvanized <i>(10 Required)</i>	27	10SAP1290	1/2" 90° Swivel (Three Required)
3	10100674	1/2" Flat Washer Galvanized	28	20100677	1/2" NPT Hex Nipple
		(20 Required)	29	10101024	Skid Weldment
4	10100675	1/2" Split Lock Washer	30	10L363	1/2" NPT Full Port Ball Valve
		Galvanized (10 Required)	31	10101034	3" NPT Galvanized Pipe
5	10101941	1/2-13 Hex Nut Galvanized			Plug
		(10 Required)	32	10105890	Filter/Regulator/Lubricator
6	10101179	Heat Exchanger Protective Grate			with Pressure Gauge (<i>See</i> <i>Fig.</i> 6)
7	10TTAHP4005	400 CFM Aftercooler -	33	10101170	Moisture Separator Brace
'	101 1/411 4000	Pneumatic (See Fig. 2)	34	<u> </u>	Inlet Filter Assembly (See Fig. 5)
8	10101059	3/8-16 x 1-1/4" Bolt	35	—	Desiccant Tablets - <i>Not</i> Included (See Fig. 9)
		Galvanized (Four Required)	36	10103922	Spherical Tower Packing
9	10101942	3/8" Flat Washer Galvanized			(See Fig. 9)
10	10L805015	<i>(Eight Required)</i> 3/8" Lock Washer Galvanized	37	10107495	1/2-13 x 1-5/8" Grade 8 Hex
10	10200015				Bolt Zinc (Four Required)
11	10101938	(Four Required) 3/8 -16 Hex Nut Galvanized	38	10107496	1/2-13 Grade 8 Lock Nut Zinc
	10101950		<u></u>	40404744	(Four Required)
12		<i>(Four Required)</i> Transfer Hose Assembly	39	10104711	1/2" Grade 8 Flat Washer
12		(See Fig. 4)	4.0	4040457	Zinc (Eight Required)
13	10101185	1/2" x 1/4" 90° Reducing	40	1012157	1-1/4" M x 1" F Bushing
		Elbow (Two Required)	41	1012154	1/4-20 x 1" Hex Bolt <i>(Two</i> <i>Required)</i>
14	10AH012	1/2" I.D. Air Hose (<i>Per Foot</i>)	42	10101939	1/4-20 Stainless Steel Lock
15	10E1POPOFF150	Pop Off Valve			Nut with Nylon Insert (Two
16	_	Inspection Door Assembly			Required)
17	10101688	(See Fig. 7)	43	101407	1/4" Flat Washer <i>(Four</i>
17 18	10101088	2" NPT Sight Glass 1" NPT Street Elbow	4.4	4004525	Required)
19	10101064	1" X 12" NPT Pipe Nipple	44	1094535	400 CFM Product Sticker
20	1011601	1" NPT Full Port Ball Valve	—	1070517 106M182	Pneumatic Tool Oil — 32 oz. Part Numbers and
21	10101784	Aftercooler Exhaust Muffler – 250 CFM–750 CFM	—	100101102	Schematics Guide Marco [®] 400 CFM Air Dryer
22	1011818	1/2" x 1/4" Galvanized Bushing	—	1091182	Operator's Manual – Marco [®] 400 CFM Dryer
23	1011812	1" Male x 1/2" Female Bushing			

Figure 1: Marco[®] 400 CFM Air Dryer—Pneumatic

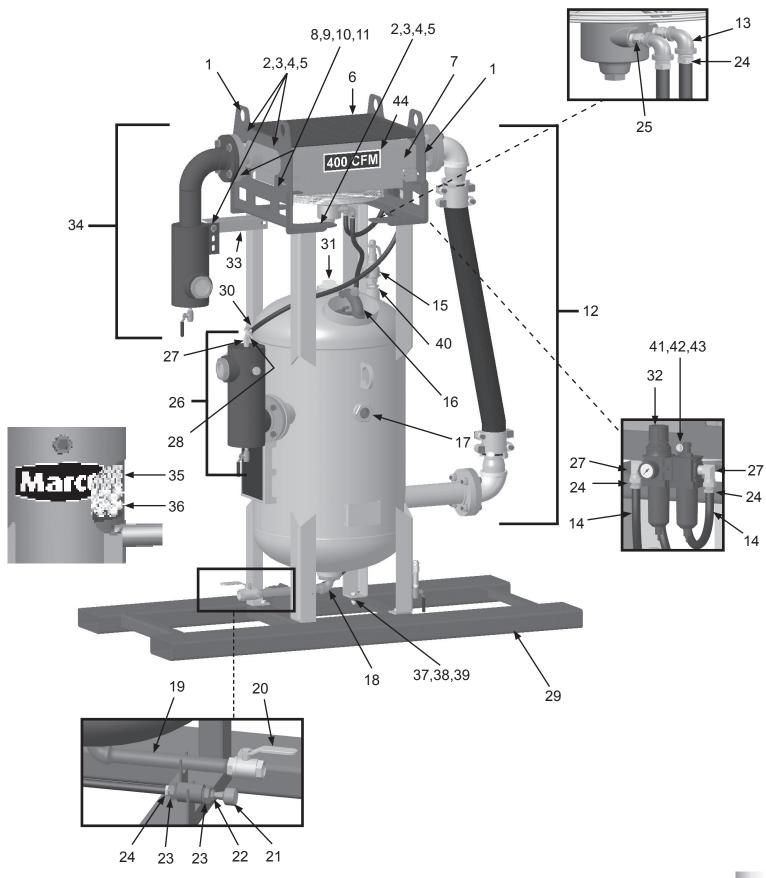
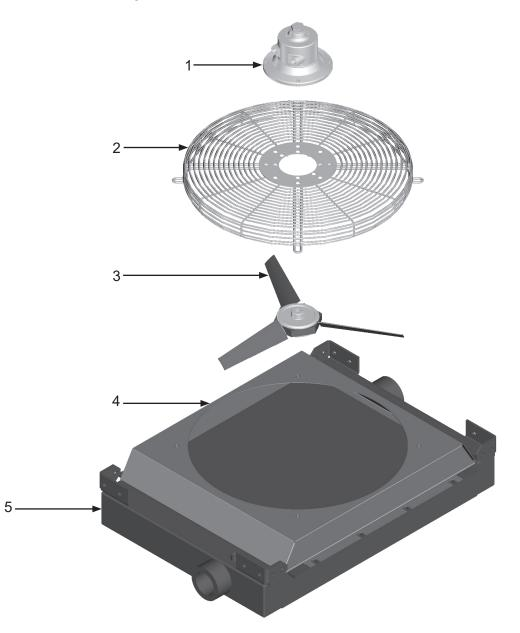
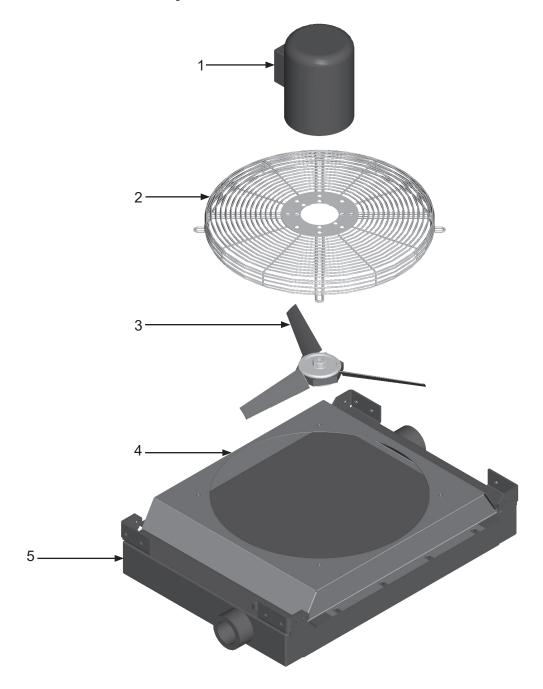


Figure 2: Aftercooler Assembly—Pneumatic



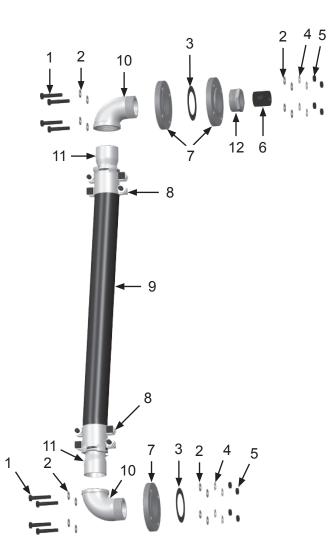
Item #	Part #	Description
Fig. 2		
—	10TTAHP4005	400 CFM Aftercooler—Pneumatic—Complete
1	10101780	Air Motor
2	10101788	Fan Guard
3	10101787	Fan Blade Assembly (Includes Blades and Hub)
4	10103983	Aftercooler Shroud
5	10101786	Aftercooler Core
_	10101781	Air Motor Service Kit (Includes: shaft seal, drive end bearing, dead end bearing, four vanes, four push pins, four vane springs, shim, end cap gasket, muffler cartridge, and muffler felt)

Figure 3: Aftercooler Assembly—Electric



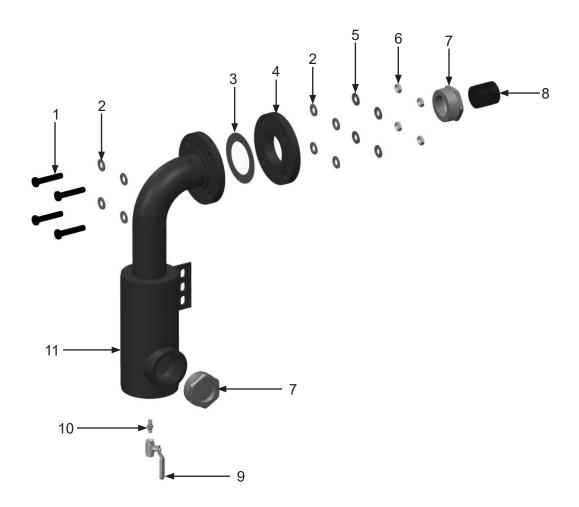
Item #	Part #	Description
Fig. 3		
—	10TTAHP4002	400 CFM Aftercooler—Electric—Complete
1	10101789	Electric Motor – (115 Volt to 208-230 Volt) – Single Phase
2	10101788	Fan Guard
3	10101787	Fan Blade Assembly (Includes Blades and Hub)
4	10103983	Aftercooler Shroud
5	10101786	Aftercooler Core

Figure 4: Transfer Hose Assembly



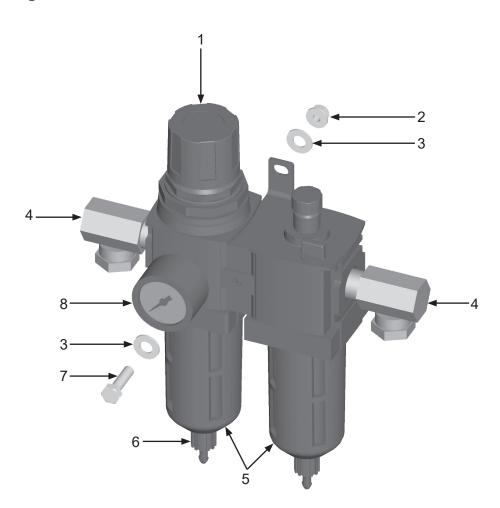
Item #	Part #	Description
Fig. 4		
1	10101058	5/8-11 x 3" Grade 8 Bolt <i>(Eight Required)</i>
2	10101060	5/8" Flat Washer (16 Required)
3	10101047	Flange Gasket <i>(Two Required)</i>
4	10103399	5/8" Grade 8 Split Lock Washer (Four Required)
5	10103393	5/8-11 Grade 8 Hex Nut <i>(Four Required)</i>
6	1001806	2" NPT Close Nipple
7	10101041	3" NPT Threaded Flange <i>(Three Required)</i>
8	10BU35	3" Boss Clamp <i>(Two Required)</i>
9	10101045	3" x 2-1/2' Steel Reinforced Air Hose (<i>Per Foot</i>)
10	10101148	3" NPT Street Elbow (Two Required)
11	10101754	3" NPT Hose Stem (Two Required)
12	10101183	3" (M) x 2" (F) Bushing

Figure 5: Inlet Filter Assembly



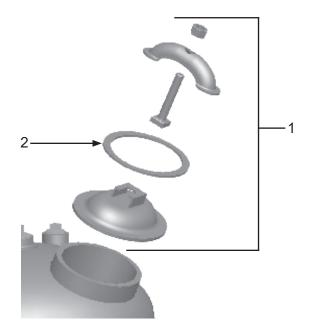
Item #	Part #	Description
Fig. 5		
1	10101058	5/8-11 X 3" Grade 8 Bolt (Four Required)
2	10101060	5/8" Flat Washer (Eight Required)
3	10101047	Flange Gasket
4	10101041	3" NPT Threaded Flange
5	10103399	5/8" Grade 8 Split Lock Washer (Four Required)
6	10103393	5/8-11 Grade 8 Hex Nut (Four Required)
7	10101183	3" to 2" Bushing <i>(Two Required)</i>
8	1001806	2" NPT Close Nipple
9	1080050	1/4" NPT Full Port Ball Valve
10	1017019	1/4" NPT Hex Nipple
11	10101049	Inlet Moisture Separator

Figure 6: Air Filter/Regulator/Lubricator



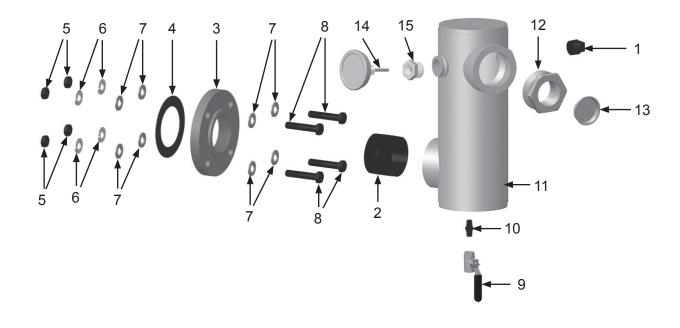
Item #	Part #	Description
Fig. 6		
1	10101232	Filter/Regulator/Lubricator with Pressure Gauge
2	10101939	1/4" Nylon Insert Lock Nut (Two Required)
3	1014017	1/4" Flat Washer (Four Required)
4	10SAP1290	1/2" 90° Swivel (Two Required)
5	10101235	Polycarbonate Bowl (Two Required)
6	10101234	Manual Drain
7	1012154	1/4-20 X 1" Bolt (Two Required)
8	1028606	Pressure Gauge – 0-160 PSI 1/4" – Back Mount
-	10101233	Filter Element
-	1070517	Pneumatic Tool Oil-32 oz. bottle

Figure 7: Inspection Door Assembly



Item #	Part #	Description
Fig. 7		
1	10106105	Air Dryer Inspection Door Assembly – Complete Includes Item #2
2	1006201	Inspection Door Gasket

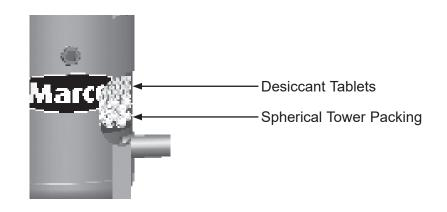
Figure 8: Outlet Filter



Item #	Part #	Description
Fig. 8		
1	1011901	1" Galvanized Square Head Pipe Plug
2	10101040	3" Galvanized Close Nipple
3	10101041	Flange
4	10101047	Flange Gasket
5	10103393	5/8-11 Grade 8 Hex Nut <i>(Four Required)</i>
6	10103399	5/8" Lock Washer (Four Required)
7	10101060	5/8" x 1-5/16" Stainless Steel Flat Washer (Eight Required)
8	10101058	5/8-11 x 3" Grade 8 Hex Bolt (Four Required)
9	1080050	1/4" Ball Valve
10	1017019	1/4" x 1/4" Hex Nipple
11	10101686	Outlet Filter Body
12	10101183	3" (M) x 2" (F) Bushing
13	10101237	Transport Plug
14	10109757	Thermometer 1/2" NPT 0-200 Deg
15	1011812	1" Male X 1/2" Female Bushing

OPTIONAL ACCESSORIES

Figure 9: Desiccant Tablets and Spherical Tower Packing



	DESICCAN	T TABLETS
Part Numbers	Package Weight	Packaging
10V330311	50 pounds	Bag
15V330313	50 pounds	Pail
15V330203	506 pounds	Steel Drum
15V330284	2000 pounds	Bulk Bag


Part	SPHERICAL TOWER PACKING
Numbers	Unit of Measure
10103922	1 Cubic Foot

OPTIONAL ACCESSORIES

	AIRFLOW SHUTOFF KITS - LUG FITTINGS			
 Part Numbers	Pipe String I.D.	Close Nipple	Full Port Ball Valve	Coupling
10103731	1"	1012151	1011601	10ME2
10103732	1-1/4"	1011201 (Quantity of Two)	1011602	10ME3
10103733	1-1/2"	1014015 (Quantity of Two)	1011603	10ME4
10103734	2"	1001806 (Quantity of Two)	1011604	10ME5

	AIRFLOW SHUTOFF KITS – HAMMERLOCK FITTINGS			
Part Numbers	Pipe String I.D.	Close Nipple	Full Port Ball Valve	Coupling Spud
10103830	1"	10102151 (Quantity of Two)	1011601	10DXGB13
10103831	1-1/4"	1011201 (Quantity of Two)	1011602	10DXGB18
10103832	1-1/2"	1014015 (Quantity of Two)	1011603	10DXGB23
10103833	2"	1001806 (Quantity of Two)	1011604	10DXGB28
10103934	3"	10101040 (Quantity of Two)	1011608	10GB38

OPTIONAL ACCESSORIES



Part	GALVANIZED SQUARE HEAD PIPE PLUGS
 Numbers	Size
1011901	1"
1011902	1-1/4"
1011101	1-1/2"
1011823	2"
10101034	3"

Part Numbers	LUBRICATION	
1070517	Pneumatic Air Tool Oil - 32 oz. bottle	

MAINTENANCE NOTES

DATE	TYPE OF SERVICE	PART NUMBER

MAINTENANCE NOTES

DATE	TYPE OF SERVICE	PART NUMBER



ALLREDI THERE

Serving these industries: Bridge, Pipeline, Tank & Tower, Concrete Services, Rail, Shipyard & Marine, Pools & Fountains and Foundry

UNITED STATES

Pasadena, TX (Headquarters) 844.361.7038

Beaumont, TX 409.722.1284

Bristol, PA 215.826.8080

Corpus Christi, TX 361.887.2038

Davenport, IA 563.324.2519

Deer Park, TX (Service & Rental Location) 281.930.0905

Duluth, GA 800.535.4564

Gonzales, LA 225.647.7575

Harvey, LA 504.367.8090

Houma, LA 985.580.4273

Jacksonville, FL 904.262.2120

Lafayette, LA 337.267.1440

Theodore, AL 251.338.7525

Youngstown, OH 330.448.6267

CANADA

Calgary, Alberta 403.279.1924

Coquitlam, BC 604.464.6979

Edmonton, Alberta 780.468.2588 (Manus) 780.425.5510 (Mod-U-Blast)

Hamilton, Ontario 905.527.6000 / 888.794.5665

Mississauga, Ontario 905.890.5837

Winnipeg, Manitoba 204.256.3324

800-252-7848 / WWW.ALLREDI-US.COM

Allredi[™] and Marco[®] are registered trademarks of Allredi, LLC. All other brand names or marks are used for identification purposes and are trademarks of their respective owners.

